



### **COMPANY INTRODUCTION**

Established in 1997, our company leverages over 25 years of global knowledge and manufacturing experience in composite components.

Our vision is to create lightweight components that deliver an unparalleled level of product quality while showcasing internationally renowned expertise in advanced composites construction. Operating across a diverse range of industry sectors, we have earned the distinction of being the preferred partner for clients, including international architects, military entities, and leading marine companies.

Based in Dubai, our headquarters boasts a 55,000 sq.ft facility in Alquoz 2, equipped with a highly skilled technical team and operators. Additionally, AFI maintains a separate 18,000 sq.ft warehouse in Umm al Quwain. On-site, we have a fully climate-controlled and safety-compliant cleanroom, a paint booth, a post-curing oven, and sandblasting facilities.

Our corporate team functions on-site and comprises design engineers, project managers, purchasing specialists, finance professionals, HR personnel, HSE (Health, Safety, and Environment) experts, and the marketing department.

We are confident that Advanced Fiberglass Industries is well-equipped to handle the manufacturing, repair, and supply of fiberglass-related products with expertise

Established Clients Employees +300 +140



## **AFI** 's Mission and Vision

## Mission

To be the preferred provider regionally, delivering turnkey composite structures for complex applications, whilst striving to create a global footprint.

## Vision

To become the top provider for turnkey composite applications.

- Exploring all markets and pursuing new opportunities
  - and innovations for composite materials
  - Continue and exceed the highest levels of quality,

delivery performance, value and integrity to our clients.

## **ISO Certificate**

# Certificate

Standard ISO 9001:2015

Certificate Registr. No. 01 100 1722566

Certificate Holder: **Advanced Fiberglass Industries** 

Plot No: 0365-0247, PO Box-32278, Street # 35B, Al Quoz Industrial Area. Dubai,

United Arab Emirates

Scope: Manufacture of Fiberglass, GRP and Epoxy Composite Products

Proof has been furnished by means of an audit that the

requirements of ISO 9001:2015 are met.

The certificate is valid from 2023-11-09 until 2026-11-08. Validity:

First certification 2017

2023-11-09

TÜV Rheinland Cert GmbH

Am Grauen Stein · 51105 Köln







Management System

ISO 9001:2015

www.tuv.com ID 9108639889



## **Fire Certificate**



ESLGlobal.com

#### CERTIFICATE OF CONFORMITY

Issue: 01

Certificate number: ESL-23-11569

Pursuant to provisions of the Certification scheme on Global Conformity Certification of fire and life safety products (CS-GCs, scheme type 5), Emirates Safety Laboratory hereby grants this certificate of conformity to the product described below:

Glass Fibre-Reinforced Plastic (GFRP) panel as a product. Glass Fibre-Reinforced Plastic (GFRP) panels in External Wall System / Assembly.

Placed on the market under the name or trade mark of:

Advenced Fiberglass Industry, Street 35b, Al Quoz Second Industrial Area, Dubal, United Arab (mirates (UAE).

Manufactured in the following location(s):

Advenced Fiberglass Industry, Street 35b, Al Quoz Second Industrial Area, Dubai, United Arab Emirates (UAE).

Complies with the requirements of the standard(s) as detailed below:

NFPA 285 - 2023 Standard Fire Test Method for Evaluation of Fire Propagation Characteristics of Exterior Wall Assemblies Containing Combustible Components.

EN 13501-1:2018 Fire classification of construction products and building elements - Part 1: Classification using data from reaction to fire tests.

ASTM D1929 - 23 Standard Test Method for Determining Ignition Temperature of Plastics.

The certificate was first issued on 30 November 2023 and remains valid under the condition that the Certificace Holder fulfils the requirements of the agreement on certification supervision no. 0463/ESA/GCC/2023.



Tomasz Kielbasa Certification Manager

30 November 2023 Date of some

ober 2023 29 November 2026

This Certificate remains such till den stored abom, solven expended, withdraper or ferrorisated. This certificate all red by adult of the manufacturer makes say sharpes affecting product certificate to an electronic discounter, and shall not be represented by any terril except model, Certificate to an electronic discounter, and shall not be represented by any terril except model, Certificate to an electronic discounter, and shall not be represented by any terril except model, Certificate to an electronic model or an electr

Emirates Safety Laboratory (ESL) 240 Al Amir Road, Warsan 3, Moshrief, Dubai, Writed Anab Emirates T: +971 4 520 1800, E: askilyesiglobal.com









## **AFI's Environmental and Sustainable Construction Methodology**


Advanced Fiberglass Industries aspires to minimize its impact on our environment and maximize the effective use of resources.

We strive to achieve this by increasing communication and awareness of our efforts in accordance with this policy and fostering responsible environmental behaviour amongst staff, visitors, and users at all level.


Adapa is built on the foundation of reusability, and AFI will continue to strive to incorporate this belief into everything that we do.



## **ADAPA**









"AFI is currently a pioneer in the gulf region, utilizing an innovative and environmentally friendly technology called adaptive molding.

This technology enables the production of highly complex fiber shapes with exceptional precision while minimizing waste".


## **Our Facilities**

AFI boasts an on-site, fully climate-controlled cleanroom, along with post-curing oven and sandblasting facilities. Our operations are situated in the **United Arab Emirates, with two** manufacturing units: a 55,000 square-foot facility in Al Quoz 2, Dubai and an additional 18,000 square-foot warehouse in Umm al Quwain.











KUKA provides the capability to seamlessly incorporate standardized systems and components into tailor-made production processes, accommodating up to 15 linear meters in length. AFI leverages advanced CNC machining techniques to create exceptionally precise plugs and molds for composite structures and components. This is made possible through the utilization of various composite mold-making materials, with the support of a flexible, rail-mounted KUKA robot.



- The utilization of FlexiCAM's 5-axis machining centers by AFI represents a groundbreaking technological advancement that has revolutionized the field of precision manufacturing. These machines offer remarkable precision, versatility, and efficiency, rendering them indispensable in the production of precise molds and plugs for composite components within industries such as aerospace, automotive, architecture, and others.
- AFI's adoption of FlexiCAM's 5-axis machining centers has revolutionized precision manufacturing, offering unparalleled accuracy and versatility. These machines are crucial for creating highly precise molds and plugs in industries such as aerospace, automotive, and architecture.

# **Specializations**

Advanced Fiberglass
Industries (AFI) is a UAE
based supplier and
manufacturer of
advanced composite
components for
Architectural Design,
Theming, Transportation
and Military markets.










# **Architectural Interiors**

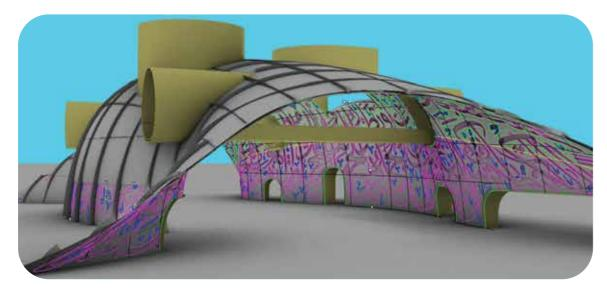
'The wonders of the composite materials'







# Museum of the Future Dubai, UAE



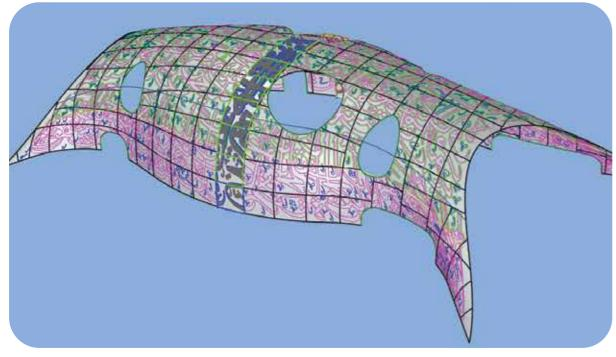
**GRP Calligraphy Lobby Interior Panels** 

ASTM E-84 Class-A & EN13501-1 Class B

Total Area – 3200 m2


Panel Size – 3.5m x 3.5m

**Total No. of Panels – 232 Nos** 





BIM played a large role in the process, from concept design to construction, and was used to produce all the drawings and in addition to Virtual Reality and real time rendering programs performed coordination and clash detection between all design and engineering disciplines.






# AFI's IRATA Level 2 installation team installed the panels on-site and made seamless joints before final painting.











This double-helix spiral staircase was inspired by the human genome as a complimenting design that is timeless.


This absolutely astounding GRP Cladding was manufactured and installed by AFI in the Lobby as well as on levels 1 through 7.











## **Article - Composites World**

CN

INSIDE MANUFACTURING



Curved calligraphy panels, double helix stairs

AFI supplied 7,700 square meters of complex-curved, glass fiber/epoxy panels for the wall, ceiling and spiral staircase cladding in the Museum of the Future's lobby.

Source (all images) | Advanced Fiberglass Industries

# Composites enable epic interior for Museum of the Future

For this one-of-a-kind lobby, AFI pioneered digital, reconfigurable molds to achieve organic-shaped, multifunctional panels and stairwell cladding.

By Ginger Gardiner / Senior Technical Editor

The Museum of the Future (MOTF, Dubai, United Arab Emirates) is one of the most complex and challenging projects in modern architecture. Opened in February 2022, it is described as "the most beautiful building in the world" by His Highness Sheikh Mohammed bin Rashid Al Maktoum, who conceived the museum as an incubator for innovation and invention.

The museum features seven floors, each dedicated to a different exhibition space, as well as ongoing research and development (R&D) — for example, in sustainability, data science, health and well-being, bioengineering and other technologies that are not yet fully conceptualized.

CW wrote about the museum's multifunctional exterior in 2020 (see Learn More), but its interior lobby is also iconic and enabled by composites. DailyArt Magazine describes entering the spacious and impressive lobby as "an adventure." This unique experience is made possible by Dubai-based Advanced Fiber - glass Industries (AFI), which was tasked with construction of the complete lobby façade, including the calligraphy-embedded ceiling and walls and cladding for its three spiral staircases, one of

which extends up to the seventh floor. All told, the museum's interior consumes a total of 7,700 square meters of composites.

AFI also supplied 238 oval light structures for the parking decks. Like the exterior cladding, the interior panels feature Arabic callig -raphy cutouts with inset LED lighting and also integrate sound dampening. They also are certified for fire resistance (FR) per ASTM E-84 class A and EN 350f regulations — a challenge in itself.

Key elements in overcoming these challenges include the use of Sicomin (Châteauneuf-les-Martigues, France) FR epoxy, Adapa's (Aalborg, Denmark) reusable, adaptive mold system (Learn More) and AFFs long history of developing innovative, cost-effective composite solutions for demanding projects.

#### Innovation in GFRP

Specializing in design and construction of composite components, AFI was established in Dubai in 1997 and has two production facili—ties of 55,000 and 15,000 square feet. "We can build to any specs and design requirements," says Majid Akram Chaudhry, general manager of AFI. The company's facilities feature a climate-controlled

cleanroom, curing oven, paint booth, a CNC three-axis router and a KUKA (Augsburg, Germany) CNC seven-axis milling robot. The company primarily manufactures with hand layup and vacuum bagging, but also has developed these techniques for use with the Adapa mold system, discussed below.

AFI's operations are segmented into three specialties: military, automotive and architecture. Its innovation comes from decades of devising solutions for a range of composite components. For example, it has manufactured more than 1,000 glass fiber-rein-forced polymer (GFRP) hoods for Dubai-based NIMR Automotive. "This is a 7-square-meter bonnet, which is bigger than that for a Hummer," says Chaudhry. "We work with NIMR to design products such as fenders, dashboards and consoles for military vehicles." AFI has also designed and built body panels, doors, dashboards, fenders and bumpers for concept and small-series production cars, trucks and recreational vehicles.

In architecture, AFI has built the 26-meter-diameter sphere atop the 15-story Ministry of Foreign Affairs building in Ashgabat, Turkmenistan, and 7,000 square meters of panels for the 75-meter-high dome for the Center of Islamic Civilization in Tashkent, Uzbekistan. AFI has also constructed curved restau - rant interiors and spiral staircases, as well as unique structures such as the crushed granite gel-coated Evolutes sculpture by Karim Rashid, showcased in the Armani suite of the renowned Burj Khalifa hotel in Dubai (see p. 48 Post Cure column in CW's February 2022 issue).

#### Redesign with FR epoxy

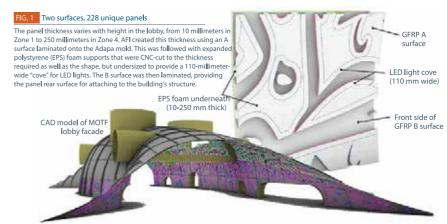
The original design for the MOTF interiors specified use of an FR vinyl ester resin, explains Chaudhry, "but that was too heavy," Marc Denjean, export manager for Sicomin, had met AFI during an architecture and construction show in Dubai. "We introduced the idea of using an FR epoxy resin," he says, "which also offers

almost no shrinkage, making construction and installation of these complex panels easier. However, the budget for the project was based on much cheaper resins." The increased cost was indeed an issue, admits Chaudhry, "but the epoxy also would enable cutting the weight of the panels by half. We also had ideas about how to save costs during manufacturing [see "Adaptive molds" p. 44]. So, we proposed this new epoxy-based design to Killa Design, and they approved the change." Killa Design is the local architecture studio in Dubai responsible for the MOTF design, including oversight of construction details.

AFI applied two Sicomin epoxy systems, both using intumescent technology as well as FR additives, though not based on aluminum trihydroxide. "The technology that we used allows much higher FR content and performance in order to meet the requirements of the ASTM E-84 and ENISSOI regulations demanded by this project," explains Denjean. "The main fire resistance was achieved by using SGI 128 bio-based FR epoxy gel coat. The second tier of protection was SR 122 FR hand-laminating resin, which has a low viscosity of 500 millipoise at 25°C — about half that of a conventional FR epoxy hand lamination resin."

AFI used this system with a laminating machine to wet out 800-gsm glass fiber quadraxial fabric from Metyx Composites (Istanbul, Turkey) that was then applied to the Adapa molding system using a small team of laminators. For Sicomin, one chalelenge was to modify the epoxy hardener formulation to be slow-reacting for making such large panels.

"The laminators needed sufficient pot life before gelling, but then sometimes, the laminators needed to go faster for smaller panels," notes Denjean. "So, we had to make a fast and a slow hardener for the laminating resin and then also be able to mix these for an inter - mediate gel time, in order to accommodate AFI's production needs. We customized this for them, and it took some months to set up, because we had to test these different systems, qualify them and




OCTOBER 2022 Composites World Composites World Composites World 43



1 CNC-cut foam placeholders were laid onto the curved Adapa mold to produce the panel's A surface that visitors see.



3 CNC-cut EPS foam supports were bonded onto the cured A surface laminate and coated with a light GFRP laminate.



2 Close-up of the system used to mold flanges on all four panel edges



4 The final B surface laminate was applied on day three and room-temp cured, followed by a final heated post-cure.





5 Completed panels — with finished A surface (top) and B surface (b - were demolded and shipped to the MOTF site for installation.

sophisticated 3D software. For composites, molding takes place on a surface membrane that integrates a ferromagnetic layer as well as a silicone membrane. This provides a smooth interpolation between the cylinder points, and a vacuum-tight surface for molding at temperatures up to 200°C. The Adapa software uses the part's CAD file to create the production files for how the pins should be actuated to produce the mold surface of the part. Once these production files are transferred to the mold system, the operator pushes a button and the actuated pins are raised and lowered to form the 3D curved surface in roughly three minutes. Thus, reconfiguring the mold between panels is fast and relatively easy. Once a panel is cured, the mold can be flattened to help demold the panel.

For AFI, this was revolutionary. Instead of building 228 separate molds — which would have required CNC machining a foam plug and then laminating the mold from that plug for each »



6 Finished panels were bolted to each other and to the steel brackets attached to the building structure.



7 Panel joints (clearly visible here) were filled with FR epoxy adhesive, overlaminated and ground smooth before the final coat of paint was applied and LED lights were installed.

fire-test them. After this was completed, however, production ran very quickly." The project used roughly 130 metric tonnes of resin,

"It's a minimum 7-millimeter-thick laminate all over the lobby because that was the criteria for the Class A fire rating certification," explains Chaudhry.

which Sicomin delivered in six months.

Denjean notes that fire resistance testing is always a big challenge because requirements such as ASTM E-84 and EN13501 are so difficult to meet. "At Sicomin, we make our own test panels for the materials testing in fire test labs," he says. "But our customers must build test parts just as they would for the project and also in the factory where the actual parts will be produced. They then must get passing results on three consecutive tests." Sicomin and Metyx provided assistance to AFI throughout fire testing. The panels that AFI prepared were tested at Thomas Bell-Wright Construction Testing Laboratory in Dubai and passed all FR requirements.

#### Affordability via adaptive molds

Because the cost of the panels using epoxy was so much greater than the original budget, the team at AFI needed a very efficient method to fabricate the 228 interior wall panels. Each panel was unique due to the complex curved surfaces of the lobby's walls and ceiling. "We had seen the Adapa mold system being used to produce glass fiber-reinforced concrete [GRC] panels for the Kuwait International Airport project," says Chaudhry. "We got in touch with the founder of Adapa, Christian Raun, and he came to Dubai to discuss our idea to use his system for molding the GFRP panels for

Adapa's adaptive mold system is based on multipoint forming, a technology that basically works like the plastic toy that forms the shape of your hand when you press into its myriad pins. Instead of plastic pins, Adapa uses a bed of actuated metal cylinders, each topped with a powerful magnet and controlled digitally using

Composites World CompositesWorld.com OCTOBER 2022

22

panel — AFI would use three D300 3.6-x 3.6-meter reconfigurable Adapa molds. This approach not only enabled massive cost savings, but also eliminated the need for large amounts of space for mold storage and panel production. AFI was able to mold all of the panels in a production room of less than 100 square meters. AFI was also the first company to use the Adapa system for molding GFRP panels in the Middle East (Learn More).

"We did make some customizations," says Sooraj Pullur, AFI's head of engineering. "This included extra [actuator] rods so that we could avoid some minor waves that were occurring with our GFRP panels versus how it was designed for GRC — basically smoothing out the gaps between actuators. And we added more magnets under the molding surface to solve some issues that we had with the silicone membrane rising during vacuum molding."

Additional actuators for higher resolution and stronger magnets for vacuum forming/molding are now standard within Adapa's product family for composites. "The team also had to devise a release agent system that worked with both the epoxy resin and the silicone membrane molding surface," adds Denjean, "but the Adapa system was robust and easy to use." It also allowed AFI to use epoxy resin and still meet the project's budget.

"We also worked with Adapa to develop silicone barriers for making the flanges on all four edges of each panel," explains Pullur. These flanges were used to attach the panels to each other and were key to maintaining joint accuracy during installation. The silicone barriers — which appear as white beams in Step 1 (p. 44) — were held in place by eight to nine metallic L-brackets via the magnets under the molding surface. For thicker panels (in Zones 3 and 4, explained below), explains Pullur, "we used a 10-millimeter-thick PVC foam core [green color] as an extension because the silicone barrier height was insufficient to create the flanges needed. Due to this PVC core's taller height, we inserted some rectangular pieces of GFRP into the silicone barriers to serve as a guide." The latter can be seen in Step 2 (p. 44), behind thin pieces of wood stapled to the PVC core to provide extra grip/stability for this connection.

#### Challenging calligraphy

The calligraphy on the MOTF's interior lobby is an integral part of its design, declaring His Highness Sheikh Mohammed's vision and posing a challenge to all people everywhere: "We might not live for hundreds of years, but the products of our creativity can leave a legacy long after we are gone. The future belongs to those who can imagine it, design it and execute it. The future does not wait. The future can be designed and built today."

For AFI, these words posed a key challenge during design and construction of the interior's composite panels. These Arabic letters had to be very precise, including the dots [called diacritical marks] and nothing could be changed," explains Chaudhry, "with a maximum tolerance of 1 to 2 millimeters."



OCTOBER 2022

The depth of the letters also changed with the height of the lobby, to remain legible to visitors, even as the walls and ceiling extend further away. AFI divided this height and letter depth into four zones. Zone 1 is up to 3.5 meters high, where the depth of the calligraphy letters is only 10 millimeters. That depth increases to 40 millimeters in Zone 2, to 150 millimeters in Zone 3 and to 250 millimeters in Zone 4. "From Zone 3 orwards, LED lights would be installed into the curves of the letters," notes Pulliur. "So, there had to be a cavity to install these, and we also had to incorporate acoustic insulation to prevent echoing in the lobby, but without affecting the smooth, curved design."

AFI's concept was to use two surfaces. The A surface would face out toward the building's visitors and form the curvature of the lobby, while the B surface would attach to the building's internal structure. The A surface was formed by a gel-coated GRFP skin laid onto the silicone surface of a curved Adapa mold, but was omitted in certain areas to form a kind of negative space to represent the "cutout" calligraphy letters. In these areas, CNC-cut pieces

of expanded polystyrene (EPS) foam were used as placeholders and later removed.

After the A surface was laminated, a second set of CNC-cut EPS feam was bonded to it, providing the structure between the calligraphy cutous and the required panel thickness for each zone. The B surface was then laminated across these EPS feam supports, which were undersized from the A surface laminate to create a 110-millimeter-wide "cove" in which to install the LED lights. After the panels were demodded, acoustic insulation was then installed (by a different contractor) in the recesses created for the calligraphy letters.

Pullur describes the manufacturing steps; "We used our CNC machines to cut the foam placeholders and panel supports as per the CAD model. On the first day, we used Adapa's software to shape the mold surface, laid the foam placeholders and applied the FR gel coat. The lamination was then made in three stages. On the first day, we laminated the A surface. On the second day, we bonded the CNC-cut foam supports onto the A surface layer and then applied a light laminate on top. On the last day, we applied the B surface

laminate." The epoxy resin was room-temperature cured overnight after each lamination, and then heaters were used to apply a final post-cure. AFT's humidity- and temperature-controlled laminating room was well-organized for this panel production, which was completed in 12 months.

"There was some trial and error to find the right methodology for the least time and cost," says Chaudhry. "It was basically one month of B&D with a lot of brainstorming, But it allowed us to meet the design and budget requirements and win the job after competing with several other competitors from around the world." All of the panels

were manufactured at AFF's production facility and then transported to the MOTF site for installation.

"Installation was also a challenge," says AFI installation manager, Patrik Gajdosik.
"We wanted each and every joint between panels to be seamless, so we came up with an idea to form a small V section so there would be no hairline joints visible. First, we installed steel brackets to the building's wall and ceiling structure, and then attached the panels to each other and to the bracket system. Next, we filled the V gaps

using fire-retardant epoxy adhesive and overlaminated them, followed by grinding the panel surface smooth and final painting. The lobby panels had to have a white matte finish and a tolerance of only a few millimeters over a 2,800-square-meter surface." AFI achieved this — a 30 scan of the completed interior lobby showed the surface maintained a tolerance of ±2 millimeters. "When you go into the lobby now." notes Gujdosik, "it looks like one continuous structure."

## LEARN MORE PARCET Read th



Read this article online | short.compositesworld. com/MOTFinterior

composite exterior facade

See CW's video of the Adapa system and Adapa's image gallery (

short, composites world.com/Adapavis and short, composites world.com/Adapaimages

#### SIDEBAR

#### Spiral staircase cladding

Thanks to its performance on the lobby is intender cladiding. Affi was also awarded the job off cladiding three spains statisties in the lobby. One spanned the full seven levels of the building. The other has were intertained in a DNA-file shape, one terminating of the second floor and the other reaching to the third floor. All three statisties were a load-carrying spone made from skeet (white structure in Step 3, o. 45) while the stati treaty, and risers were finished with tracitional flooring materials. Composites provide cladding for the steel structure and form the inner banisher for the obtain-his statistics is with a seet for the glass panel outer banisher for all three stammers.


Although this cladding was similar to that for the walls and ceiling — comprising multiple panels and made with the same materials — it was not made using the Adapa system.

These panels were made with traditional moids," says Choudbry. "We CNC milled pilegs using our seven-asis KLIKA robotic system and then laminated the moids. We then moided the panels and joined them on site at the museum. We used two sets of moids in the two DNA sprats because each had a different pitch and radius. Each set of moids produced the panels [Fig. 2]. We used 10 moids in total and made 56 cladding panels. We altered the lamight as nocessary to cover the steel and fit the path."

For the seven-story stairs, AFI again used two sets of molds to achieve the A and B curvature (Fig. 2). The parts from each mold set complete the repeated spiral and totaled 300 panels.

AFI ensured all the cladding panels would cover the steel structure by using a scanned 30 model of the steel spines. "We then modeled all of the panels," says Pullur. The steel forms the curvature of the stains, and we redesigned the staincase model to enable the same curvature, so that we would not have to make more modes."

Chaudhry adds that this approach worked well, allowing API to again see money. "We did not work to make a separate mold for each panel because that would have added too much cost. We were able to design the panels to impost, with that stight modification on the model, so that we kept the molds to a minimum."



Multiple parts per mold set

AFI minimized the moids required to cled the team "DNA" stains and the sever-stary stains are beside the lobby is elevators. For the DNA stains (bett), AFI wand two sets of moids, each producing the pent has provide cledding for the steed spine and from the LED-III linear banister as well as a sent for the glass penel outer banister. For the sever-stary stains (righst), AFI wand one set of moids each for the "A" and "B" curvatures to create 300 penels

#### Greatest challenge, future growth

The schedule for AFI's work on the MOTF lobby was initially planned for 18 months, says Chaudhry, "but it was extended due to COVID and ended up at almost three years." Although the whole project was challenging, there were definitely aspects that stood out for AFI. "The calligraphy itself was something that many people said wouldn't be done out of GFPP but would instead be some other material," he notes. "That indeed was a challenge, and especially to achieve it with cost efficiency. But it has all passed Killa Design's inspection and satisfied all finish and quality requirements. The final result is a testament to what composites can do. However, I would say it wouldn't have been possible without the Adapa molding system, because if it had to be done traditionally, the cost would have been more than doubled."

"To me, it was a great project because of how AFI managed it," says Denjean. He notes this was the first project for Sicomin's low-viscosity FR laminating resin, "but now we have sold it into other projects in Dubai and Saudi Arabia, including a 200,000-square-meter project in Mecca. "We see continued growth for composites in architecture in this region," he adds.

Chaudhry agrees. "We never say no to a challenge," he says, "We turn problems into feasible solutions,"

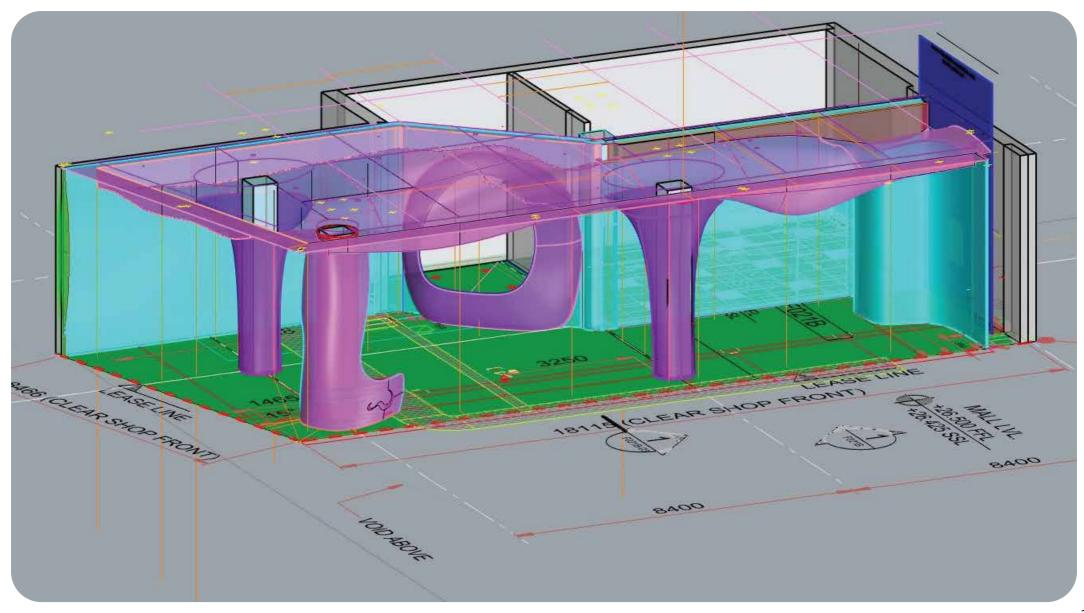



#### ABOUT THE AUTHOR

CW servor technical editor Ginger Gardiner has an engineering/ materials background and more than 20 years of experience in the composites industry, ginger@compositesworld.com

48 CCTOBER 2022 Composites World Describe World 202

# **GRP Structures for Complete Interiors - Switch Restaurant Designed by Karim Rashid, Mirdiff City Center, Dubai, UAE**










Another high quality "plug and play" solutions. AFI recently completed the manufacturing the ceiling components, hostess desk, blob and columns.


The use of composites helps to get more fluidity in shapes and styles.

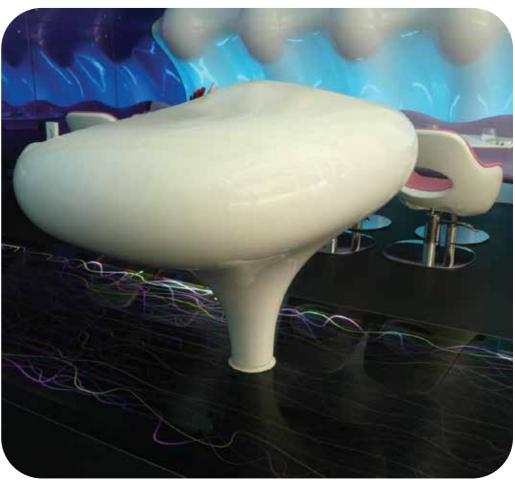
Composites are unique due to their customized characteristics



# **GRP Structures for Complete Interiors - Switch Restaurant Designed by Karim Rashid, Dubai Mall, UAE**







The design produces a captivating interplay of texture, light, and shadow, reminiscent of the desert's sand dunes. It offers a distinctive atmosphere characterized by symmetry and equilibrium, enveloping the guests entirely.


# **Carbon Fiber Fins at DIFC Gate Village Entrance**

## **INTERIOR**












# GRP Designer Panels for Imam Bukhari Mosque, Samarkand, Uzbekistan










# Samarkand - Memorial Complex " Imam Al-Bukhariy " in the Samarkand Region















# Carbon Fiber Evolute Located at Burj Khalifa, Dubai, UAE











#### **Post Cure**

#### Highlighting the behind-the-scenes of composites manufacturing



#### CFRP as an enabling medium: Clever construction, innovative finish

"Evolutes" is a 7-meter-tall sculpture made from carbon fiber-reinforced polymer (CFRP) composite featured in the iconic Burj Khalifa hotel (Dubai, United Arab Emirates). Conceived by internationally renowned designer Karim Rashid as a single continuous tube with 21 interlocked loops, the elliptical cross-sectioned composite structures were manufactured in two halves and then joined to appear seamless by Advanced Fiberglass Industries (AFI, Dubai, UAE) using biaxial carbon fiber fabric (XC 411) and clear epoxy resin with ground natural stones to create a uniquely intriguing, highly-reflective surface.

#### Show us what you have!

The CompositesWorld team wants to feature your composite part, manufacturing process or facility in next month's issue.

Send an image and caption to CW Associate Editor Hannah Mason at hmason@compositesworld.com, or connect with us on





f @CompositesWorld in CompositesWorld









64 FEBRUARY 2022

Composites World

# **External Facade**








#### **Dome - Congress Centre Turkmenistan**


Bouygues Batiment International Constructions selected AFI to carry out a prestigious project which included the designing, manufacturing, and installation of a Dome for the 'Ancient Palace in the beautiful capital of Turkmenistan, Ashgabat as part of the refurbishment of the palace. AFI once again provided in client with a complete solution and a turn-key product.







Composite domes are exceptionally durable, lightweight, and self-supporting structures.





# Sphere Built and Installed at MINAFF in Ashgabat



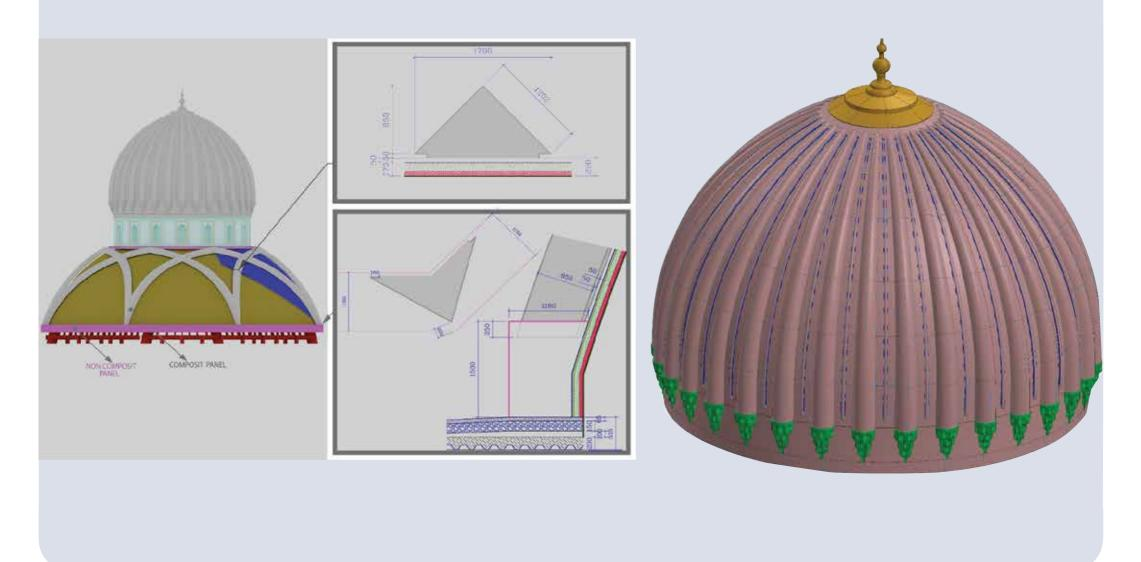








#### Domes & Arches - At Islamic Center for Civilization, Tashkent, Uzbekistan




This architectural exterior facade became feasible thanks to the distinctive attributes of composite materials. The panels were designed to be lightweight,


facilitating a swift and uncomplicated on-site installation process.

They were constructed using epoxy resin composites with a thermoplastic structural core.








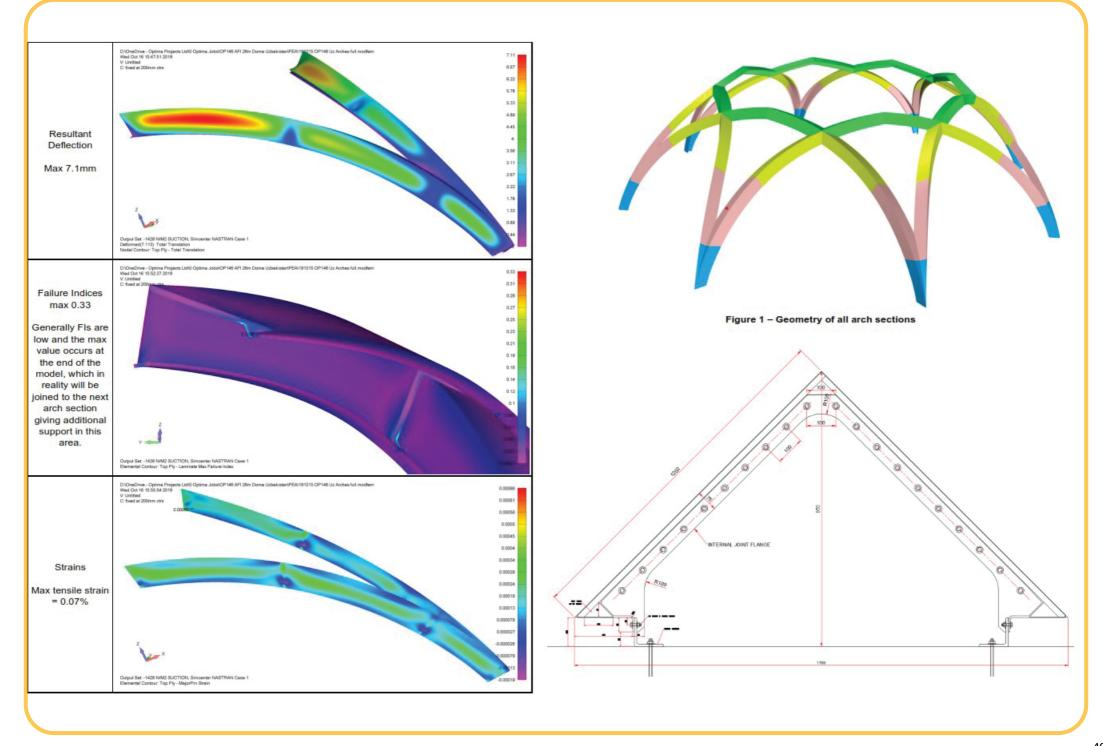
























## 24m Diameter Dome, Mashrabiya, Turret, Cornices- Turkmenistan










# **Ancient Palace Turkmenistan**



From large domes to carbon fiber sculptures, racing cars to restaurants interiors, Dubai-based Advanced Fiberglass Industries is a leader in the use of composites in manufacturing.






## **Carbon Fiber Fins at DIFC Gate Village Entrance**

#### **EXTERIOR**











#### Muraba - GRP Shuttering Moulds/ GRP Form Works for Concrete Structure

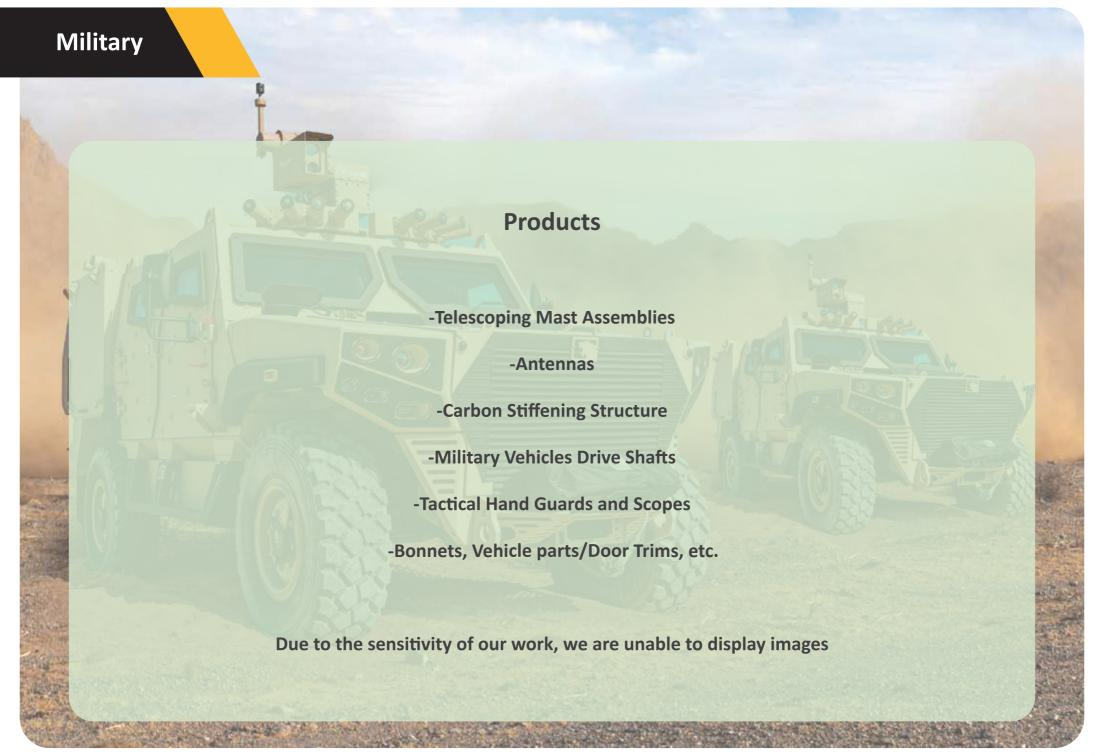













#### Due to the sensitive nature of our work, we cannot display images

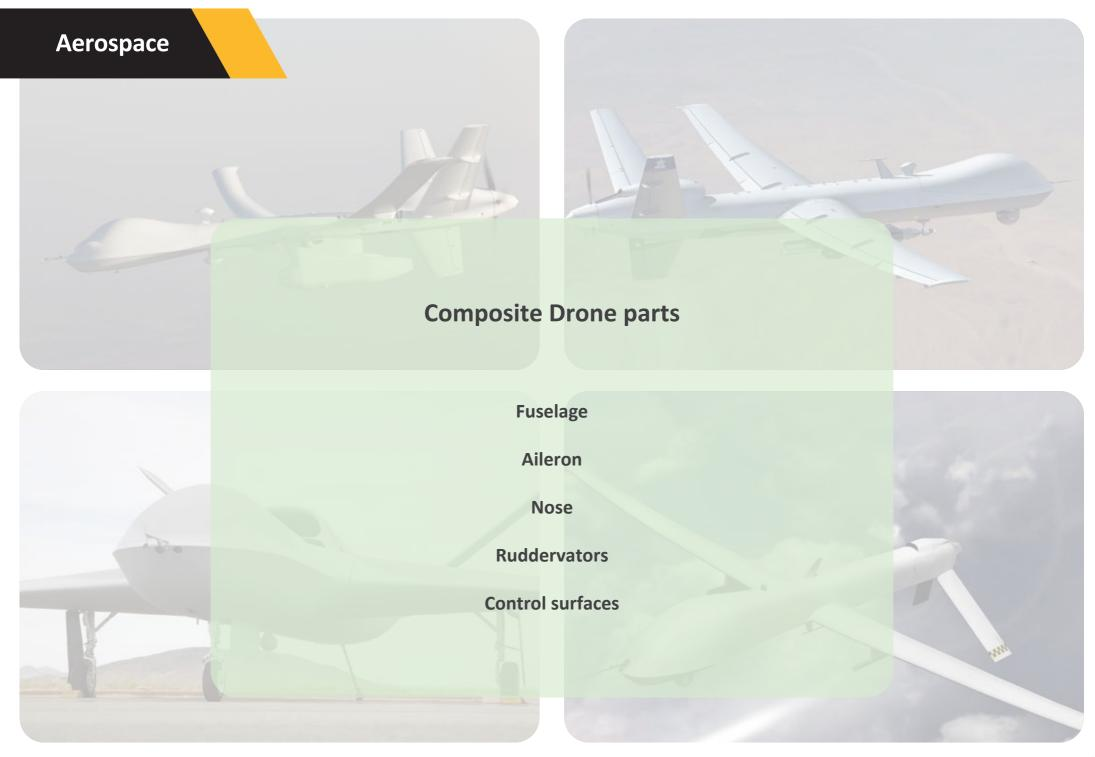



















#### **Automotive**

"In the automotive sector, apart from the evident advantages of employing carbon fiber composites for enhanced safety and comfort, there's a direct link to a significant boost in performance. Carbon fiber, being five times lighter than steel, leads to a noticeable reduction in vehicle weight."







# **Ghiath Vehicles Complete Body Panels Built for WMotors**









# **GRP Camper with Insulated Sandwich Panels**

















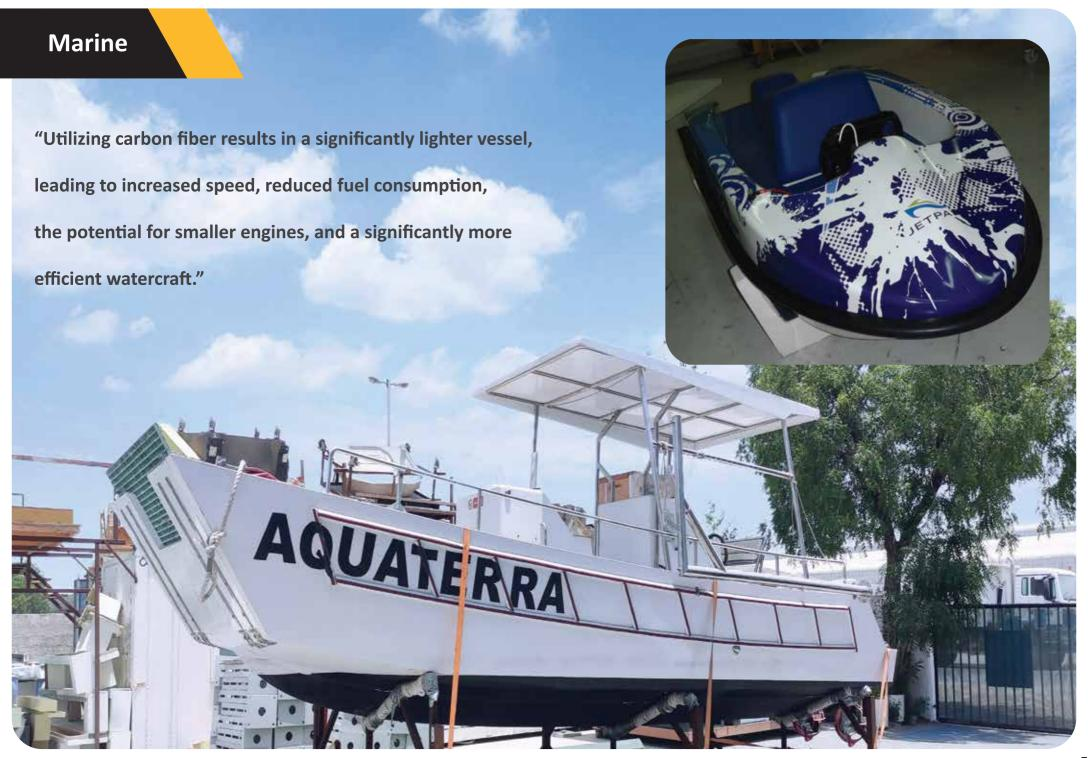


# Stingray (Bat Mobile) - Warner Bros World









# CATAMARAN - Plug & Mould works (Hull & Deck) for 25mtr Catamaran











#### **Theme Park**

Backed up by the most advanced technology available, we are always ready to serve. In this era of rapid change, new challenges arise every day and AFI is uniquely equipped to deal with them.







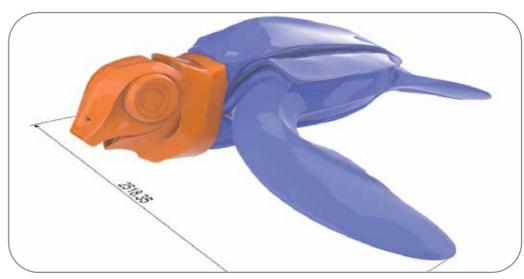
#### **Carbon Fiber Turtle - Sea World Abu Dhabi**












#### **GRP Christmas Ball Tree**









# TV Stand - 86 Inch Customized TV Stand Made Out of Fiberglass

## **Rocking Chair**









# **CNC Milling Works**












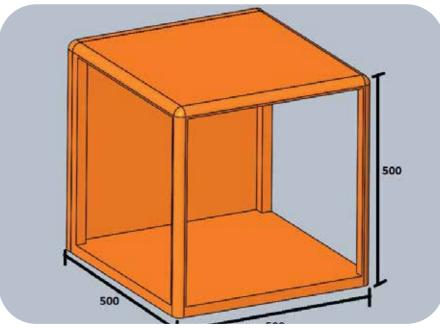








#### IMPROVISATION - DURING COVID 19 (2020-2021) by manufacturing over 40,000 units within 24 months













#### Recommendation

bam

BAM Higgs & Hill LLC

P.O. Box 25885, Dubai, U.A.E Telephone +971 4 392 7277, Fax +971 4 392 7729 Email: middle-east@baminternational.com

LETTER OF RECOMMENDATION

16/09/2020

To Whomsoever It May Concern

ADVANCED FIBREGLASS INDUSTRIES (referred as AFI) is a subcontractor to BAM HIGS & HILL LLC on a prominent project "Museum of the Future" in Dubai. The work included manufacturing & installation of GRP Oval Lights, Lobby Calligraphy & Spiral Staircase which is a total of 7700 Sq.m (approx). All the works of AFI is in strict accordance with project specification & Dubai Municipality guidelines. AFI performed the work on this project in a professional manner. AFI's way of dealing with any issues be it manufacturing or coordination with site engineers were commendable. The work was adequately staffed, supervised and we look forward to the opportunity to work with AFI on the future projects. Currently the AFI team is ongoing with the installation of the scope mentioned above.

For BAM HIGGS & HILL LLC



OʻZBEKISTON RESPUBLIKASI TOSHKENT SHAHAR «TREST 12» AKSIYADORLIK JAMIYATI



РЕСПУБЛИКА УЗБЕКИСТАН ГОРОД ТАШКЕНТ АКЦИОНЕРНОЕ ОБЩЕСТВО «ТРЕСТ 12»

100095, Toshkent, Olmazor tum., Shifonur koch., la-1b rel: (998-71) 207-69-35 fax: (998-71) 207-69-43, c-xut: trest12@exqt.uz, www.trest22.uz

2020 й.« » № 03/662

«16» 07 2020 г.

#### MANUFACTURING COMPLETION CERTIFICATE

JSC Trest 12 Tashkent 100095 Str. Shifonur 1a-1b Uzbekistan Advanced Fibreglass Industries 35B Street, PO Box 32278 Al Quoz Dubai U.A.E.

30th July 2020

JSC Trest 12 hereby affirm, to the best of our knowledge and belief, based on inspections and observations of the Center of Islamic Studies – Tashkent 100095, Uzbekistan Project and upon reports submitted by Advanced Fibreglass Industries Quality Control Department, that this is substantially complete and operable. The complete manufacturing of GRP components (4656 sq.m.) for Center of Islamic Studies – Tashkent 100095, Uzbekistan was completed in accordance with the contract between Advanced Fibreglass Industries and JSC Trest 12 dated 27th August 2019.

JSC Trest 12

Project Scope/Description

Manufacturing of GRP components (Dome, Peak, Arches for the Base Dome).

Project begin date : 27<sup>th</sup> August 2019 Manufacturing Completion date: 15<sup>th</sup> July 2020

for JSC Trest12 Certified by

Date: 30/07/2020

JSC Trest 12

CoC- Center of Islamic Studies

July 2020



